# Possible Unintended Consequences of Basel III and Solvency II

Malcolm Kemp

Presentation to RiskMinds Risk & Regulation Forum, Nice

11 September 2013



- Similarities and differences between
  - Banks and insurers
  - Basel III and Solvency II
- Possible unintended consequences of Basel III and Solvency II on:
  - Cost of capital
  - Funding patterns and interconnectedness
  - Product and/or risk migration

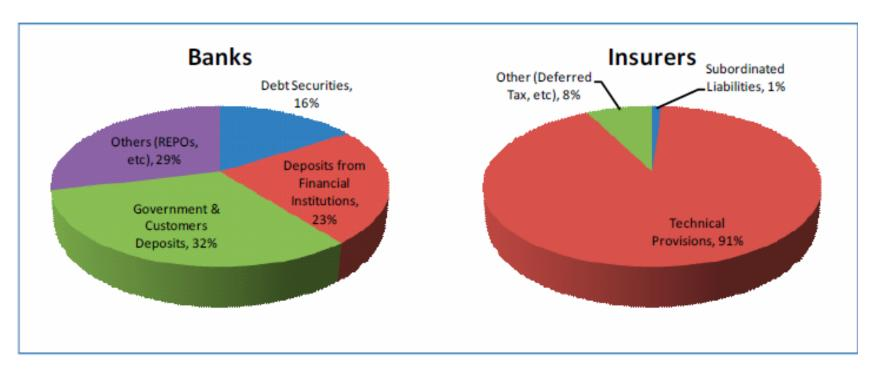
Presentation based on Al-Darwish, A., Hafeman, M., Impavido, G., Kemp, M. and O'Malley, P. (2011). *Possible Unintended Consequences of Basel III and Solvency II*, IMF Working Paper. Available at: <a href="http://www.imf.org/external/pubs/cat/longres.aspx?sk=25149.0">http://www.imf.org/external/pubs/cat/longres.aspx?sk=25149.0</a>. Views expressed are those of the authors, not necessarily those of the IMF or IMF policy



## Typical bank and insurer business models differ

	Banks	Insurers
Monetary role industry mainly fulfils	A means of payment in exchange for goods and services	A store of value, permitting deferred consumption and smoothing
Other roles	Financial services	Risk pooling
Comparative advantage	Screen and finance short- term projects	(as investors) invest long-term and gain from illiquidity premium
Core business activities	Largely asset-driven, often supported by leveraged balance sheets	Mainly liability-driven, less leveraged and often less exposed to 'runs'
Exposure to systemic risk from any one firm?	Higher	Lower
Risk that safety net costs fall on government?	Higher (more 'essential' to current economic activity)	Lower





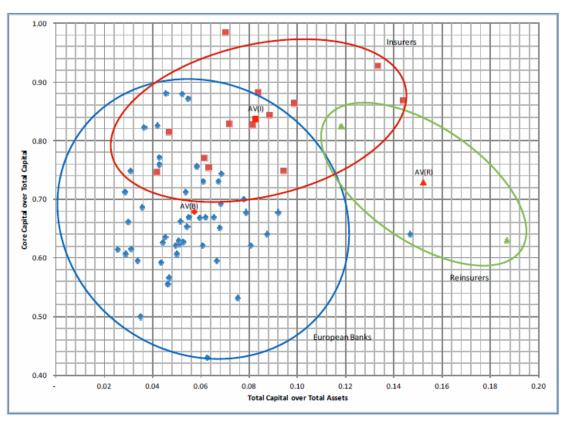
Source: IMF Staff calculations on CEA data Showing percentages of total liabilities (excluding equity)

Banks more interconnected (at individual firm level)



	Average total capital / total assets (%)	% of 'high- quality' core capital
Large European banks	6	67
Large insurers (worldwide)	8	84
Large global reinsurers	15	73

N.B. Ideally comparison should adjust for risk, e.g. by reference to VaR at the same confidence level and time horizon



Source: SNL and IMF Staff estimates

For banks: Total Capital = Regulatory Capital; Core Capital = Core Tier 1 capital

For insurers: Total Capital = Total Equity + Subordinated Debt; Core Capital = Total Equity



	Banks	Insurers
Assets	Often IFRS, bank loans deemed financial instruments, IAS 39, loan provisioning generally retrospective, IFRS 9 amortised cost or fair value	Solvency II uses market consistent, i.e. fair, values (and less reliance on general purpose accounting)
Liabilities	Also typically at amortised cost or fair value	Transfer/settle cost, approximated by best estimate + risk margin or MV of replicating portfolio, more prospective
Own credit risk	Basel III will effectively disallow benefit previously available under Basel II	No

- More retrospective (hence stable in the short term) for banks than insurers
- Relevant to design of counter-cyclical elements, but counter-cyclical versus what?



- Insurers often pay less attention to Pillar 1 and more attention to Pillar 2 than banks
  - Banks are currently often more capital constrained than insurers on a Pillar 1 basis
- Banks often enjoy liquidity underpins from their central bank
  - Part of the deposit protection arrangements that have developed over the last century or so
- N.B. IMF Working Paper concentrates on Pillar 1 position (easier to analyse)



## Although some business overlaps (and conglomerates!)

- Investment / savings products, e.g.:
  - Investment bonds
  - Term deposits offered by banks and term-certain annuities offered by insurers
- Protection products
  - Investment guarantees and options written by investment banks versus variable annuities written by insurers
  - Trade finance offered by banks and surety bonds offered by nonlife insurers
- Both write CDS
- And both may be subsidiaries of each other or of holding companies spanning both sectors



## **Basel III and Solvency II: Different histories and drivers**

	Basel III	Solvency II
Underlying source	Regulator(s) (BCBS)	EU Commission (c.f. CRD IV)
Coverage	Globally active banks	All EU insurers
Legal status	Must be transposed into local legislation	EU Directive
Main drivers	Refines Basel II in reaction to recent financial crisis  - Raised capital requirements (and quality of capital)  - Harmonised liquidity standards  - Capital buffer	<ul> <li>Harmonise across Europe</li> <li>Create comprehensive principles-based regulatory framework</li> <li>Make capital requirements more risk-responsive and in line with underlying economic capital</li> </ul>
Transition period	Relatively long	Shorter but has been growing
Further reforms?	E.g. BCBS reviewing trading book and securitizations	Broader in scope than Basel III, but still many details outstanding



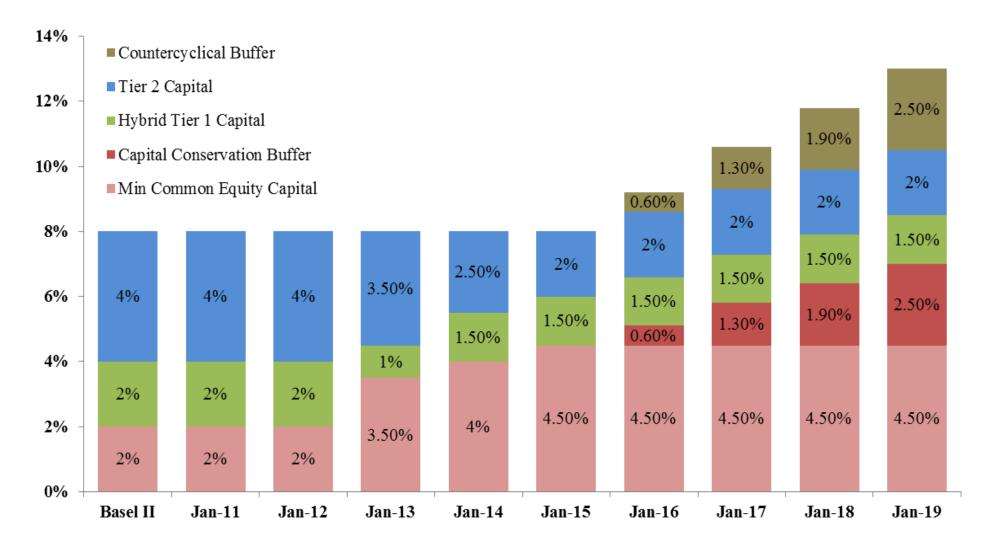
- Concepts are similar:
  - Primary role of capital is to absorb unexpected losses
- Capital tiering:
  - Effectiveness of different types of capital in different situations
  - How reliable is valuation of remainder of balance sheet in stressed circumstances?
- Different types of capital
  - Some primarily absorb losses on going-concern basis
  - Some also absorb losses on gone-concern basis



## **Basel III and Solvency II Capital Tiering (Pillar 1) (2)**

- Some differences seem justifiable based on different business models
- Others less easy to justify, including:
  - Tier 3 eliminated under Basel III
    - Tier 3 not in practice used much by insurers
  - Bail-in proposals (but note recent PRA comments on resolution requirements for systemically important insurers)
  - Treatment of dated instruments; Solvency II allows 10 year
  - Coupon cancellation and trigger levels
  - Treatment of expected future profits banks only recognise if contractually committed
  - Intangibles, deferred tax assets, surplus / deficit in pension scheme







- Both Basel III and Solvency II have risk-based approaches
- Basel III: same methodology as Basel II
  - No explicit probabilistic basis to define requirements
  - Standards considerably strengthened
  - Standardised approach or internal model
  - New requirements in respect of leverage and liquidity
  - Strengthens requirements for extreme value events
- Additional charges for systemically important financial institutions (SIFIs)



G-SIBs 14

Global Systematically Important Banks

- 29 banks
- Too big to fail, based on: size, interconnectedness, complexity, lack of substitutability, global scope
- Negative externalities: implicit support and moral hazard
- Aim is to reduce probability of failure and impact of failure
- Additional capital requirements of between 1% and 2.5%
- Will cost of additional capital be offset by lower funding costs?



- Solvency II: absolute and minimum risk-based capital requirements
  - SCR and MCR
  - Explicit probabilistic basis (for SCR)
  - Standardised approach or internal model, stress tests
- ORSA (Pillar 2): serves several purposes, including model risk
- Greater public disclosure if SCR not covered, and more explicit deferral of payments on capital instruments qualifying for Tier 2



G-SIIs 16

9 insurers deemed Global Systematically Important by Financial Stability
 Board in July 2013 based on IAIS criteria

- Views differ about appropriateness
  - "Little evidence.. traditional insurance generates.. systemic risk"
- Non-traditional insurance
  - Financial guaranty insurance, credit default swaps, derivatives trading
  - Variable annuities?
- Subject to enhanced recovery and resolution planning requirements, enhanced group-wide supervision and higher loss absorbency requirements for non-traditional and non-insurance activities



#### Basel III

- Does not fully reflect importance of diversification or adequately penalise portfolio concentrations
- These features can instead be introduced by the supervisor
- Some types of risk mitigation contracts recognised (mainly credit risk mitigation)

### Solvency II

- Greater explicit recognition of diversification effects and risk interdependencies via correlation matrices
- Virtually all types of risk mitigation contracts recognised



- Largely independent development processes
- Largely coincident implementation
- IMF Working Paper identified potential unintended consequences in the following areas:
  - Cost of capital
  - Funding patterns and interconnectedness
  - Product and/or risk migration



- Natural framework is Modigliani-Miller and why it doesn't apply in practice
- General consensus is that changes will lead to higher costs for banks and affect them more than insurers
  - Debt interest deductibility: Affects banks more, as they rely more on debt financing and Basel III more focused on raising capital requirements
  - TBTF/SIFI and implicit deposit protection underpin: Should affect (large) banks more, if Basel III successfully reduces funding subsidy
  - More scope for risk mitigation under Solvency II and Solvency II explicitly promoting use of internal models
- Although some arguments to contrary, e.g. Solvency II a more fundamental change versus current position



## Funding patterns and interconnectedness (1)

- Solvency II could reduce demand for banks' long-term instruments at a time when banks most need to issue them
  - Concern shared by regulators and market participants
- Solvency II standard formula SCR credit spread risk requirement depends (roughly proportionately) on rating and on duration
- EEA sovereign bonds (and equivalents) are zero rated irrespective of credit rating (in Pillar 1)
- Basel III likely to affect banks' demand for and supply of certain types of debt
  - Covered bonds favoured relative to unsecured



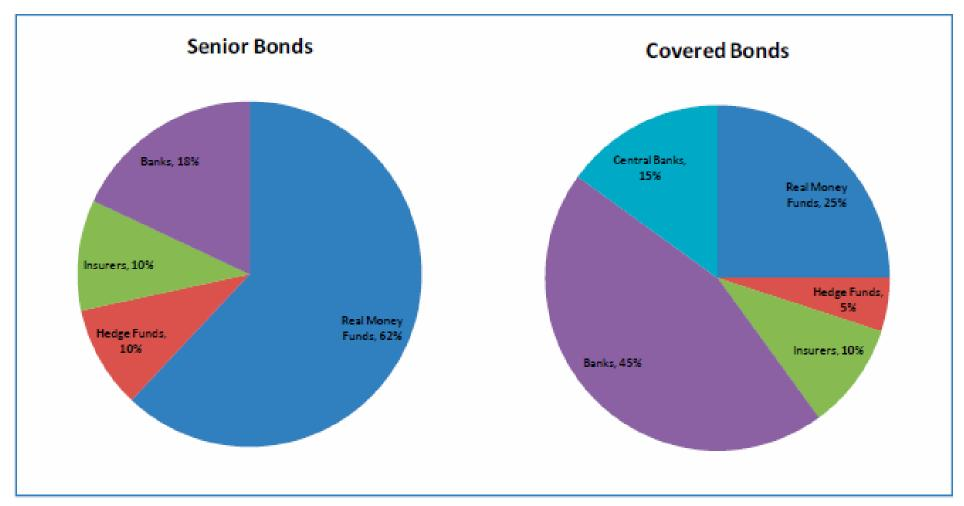
## Funding patterns and interconnectedness (2)

#### Although:

- 'Long-term' for banks may differ from 'long-term' for insurers
- Much insurance demand is liability driven (e.g. unit-linked, participating business)
- Insurers are not the main buyers of bank senior unsecured and covered bonds
- Changes in appetite lead to changes in price, hence another take on cost of capital?
- Basel III prompting new hybrid structures
  - Closer to equity
  - Solvency II not encouraging insurers to hold such investments
  - Impact of Basel III on banks' enthusiasm to hold each others' debt



## Banks' debt funding sources by type of investor



Source: Adapted from Bhimalingam and Burns (2011)



## Funding patterns and interconnectedness (3)

- Greater concern may be increased interconnectedness via other routes
  - E.g. both industries target the same assets
- Potentially increased demand from both for sovereign debt
  - Because such instruments are viewed favourably by Pillar 1 of both frameworks
- Might be mitigated by e.g. insurer internal models
  - If they capture heterogeneity in credit risk across (EU) sovereigns better than standard formulae
  - But standards for such models have yet to be fully defined



- There are activities where banks and insurers compete directly
- E.g. term certain annuities can attract higher capital requirements than term deposits
  - Basel III liquidity requirements may reduce these disparities
- E.g. equity investments can attract higher capital charges if held in banks than in non-life insurers
  - Conglomerates may move such assets between subsidiaries (if group level consolidation does not unwind effect)
  - Exacerbated by increased capital requirements being introduced by Basel III



- Increased cost of capital and greater focus on risk management may result in increased transfer of risk to customers
  - E.g. increased use of periodical re-pricing of annuities based on mortality experience
  - C.f. shift from DB to DC, possible extension of Solvency II to pension funds
- Or migration away from both sectors
  - Through use of e.g. securitization, reinsurance, shadow banking
  - Replay of Basel II 'originate and transfer' business model?
  - Implications for transparency, oversight and 'equivalence' between jurisdictions



- Need for communication between insurance and banking regulators
  - And potential need to expand regulatory perimeter
- Key challenge for Solvency II is approach to 'equivalence'
- Bank safety nets may be impact by increased issuance of covered bonds
- Public policy considerations if excessive risk transfer to customers
- Empirical investigation needed into magnitude of impact of unintended consequences



Substantially independent development but largely coincident implementation timing

- Introduces scope for unintended consequences in areas such as:
  - Cost of capital
  - Funding patterns and interconnectedness
    - Including linkages via sovereign debt
  - Product and/or risk migration
    - Between banks and insurers, between both and their customers and to elsewhere
- IMF Working Paper argues that policy responses should be informed by further empirical investigation into magnitude of impact of unintended consequences



Material copyright (c) Nematrian Limited, 2011-2013 unless otherwise stated.

All contents of this presentation are based on the opinions of the relevant Nematrian employee or agent and should not be relied upon to represent factually accurate statements without further verification by third parties. Any opinions expressed are made as at the date of publication but are subject to change without notice.

Any investment material contained in this presentation is for Investment Professionals use only, not to be relied upon by private investors. Past performance is not a guide to future returns. The value of investments is not guaranteed and may fall as well as rise, and may be affected by exchange rate fluctuations. Performance figures relating to a fund or representative account may differ from that of other separately managed accounts due to differences such as cash flows, charges, applicable taxes and differences in investment strategy and restrictions. Investment research and analysis included in this document has been produced by Nematrian for its own purposes and any investment ideas or opinions it contains may have been acted upon prior to publication and is made available here incidentally. The mention of any fund (or investment) does not constitute an offer or invitation to subscribe to shares in that fund (or to increase or reduce exposure to that investment). References to target or expected returns are not guaranteed in any way and may be affected by client constraints as well as external factors and management.

The information contained in this document is confidential and copyrighted and should not be disclosed to third parties. It is provided on the basis that the recipient will maintain its confidence, unless it is required to disclose it by applicable law or regulations. Certain information contained in this document may amount to a trade secret, and could, if disclosed, prejudice the commercial interests of Nematrian or its employees or agents. If you intend to disclose any of the information contained in this document for any reason, including, but not limited to, in response to a request under the Freedom of Information Act or similar legislation, you agree to notify and consult with Nematrian prior to making any such disclosure, so that Nematrian can ensure that its rights and the rights of its employees or agents are protected. Any entity or person with access to this information shall be subject to this confidentiality statement.

Information obtained from external sources is believed to be reliable but its accuracy or completeness cannot be guaranteed.

Any Nematrian software referred to in this presentation is copyrighted and confidential and is provided "as is", with all faults and without any warranty of any kind, and Nematrian hereby disclaims all warranties with respect to such software, either express, implied or statutory, including, but not limited to, the implied warranties and/or conditions of merchantability, of satisfactory quality, or fitness for a particular purpose, of accuracy, of quiet enjoyment, and non-infringement of third party rights. Nematrian does not warrant against interference with your enjoyment of the software, that the functions contained in the software will meet your requirements, that the operation of the software will be uninterrupted or error-free, or that defects in the software will be corrected. For fuller details, see license terms on www.nematrian.com. Title to the software and all associated intellectual property rights is retained by Nematrian and/or its licensors.

